









ECCE NAVIGO | Fore Deck







ECCE NAVIGO | Fore Deck








ECCE NAVIGO | Fore Deck



ECCE NAVIGO Fore Deck






ECCE NAVIGO Sun Deck




ECCE NAVIGO Sun Deck





ECCE NAVIGO | Aft Deck



ECCE NAVIGO | Aft Deck



ECCE NAVIGO | Saloon







ECCE NAVIGO | Saloon





ECCE NAVIGO | Saloon





ECCE NAVIGO Master Stateroom






ECCE NAVIGO Master Stateroom






ECCE NAVIGO Master Stateroom Ensuite



ECCE NAVIGO Twin Stateroom





ECCE NAVIGO Twin Stateroom





ECCE NAVIGO | Twin Stateroom





ECCE NAVIGO Twin Stateroom Ensuite





ECCE NAVIGO Double Stateroom





ECCE NAVIGO Double Stateroom

GENERAL

Built: 1997 **Refit:** 2017 Number of crew: 6 Flag: Greek Port of Registry: Rhodes

DIMENSIONS

Length: 30 meters Beam: 7.5 meters Draft: 3.1 meters

ACCOMMODATION

Number of cabins: 5 Number of guests: 10 Cabin configuration: 1 Master, 2 Twin, 2 Double cabins

EQUIPMENT

Engine: 540 hp Caterpillar **Generator:** 2 x 24 kW Super Silent **Fischer Panda Generator Sets** Cruising Speed: 10 Knots Fuel Consumption: 100 lt/hour Wi-Fi Connection: Yes Air Conditioning: Full

TENDER & TOYS

Dinghy 4,80 m with Special Water -Ski Equipment Bar, 100hp Yamaha Engine Waterski Trickski Wakeboard Kneeboard Windsurfer 2 Kayaks Standup paddles Snorkeling gear

ENTERTAINMENT

Large-screen LCD TV **DVD** players Satellite TV iPod connectors Wireless internet connection Board games Yoga mats

ECCE NAVIGO Specifications