



S/Y ESTRELLA DE MAR | Fore Deck



Dining








Master Stateroom



Master Stateroom




Master Stateroom



Master Stateroom Ensuite



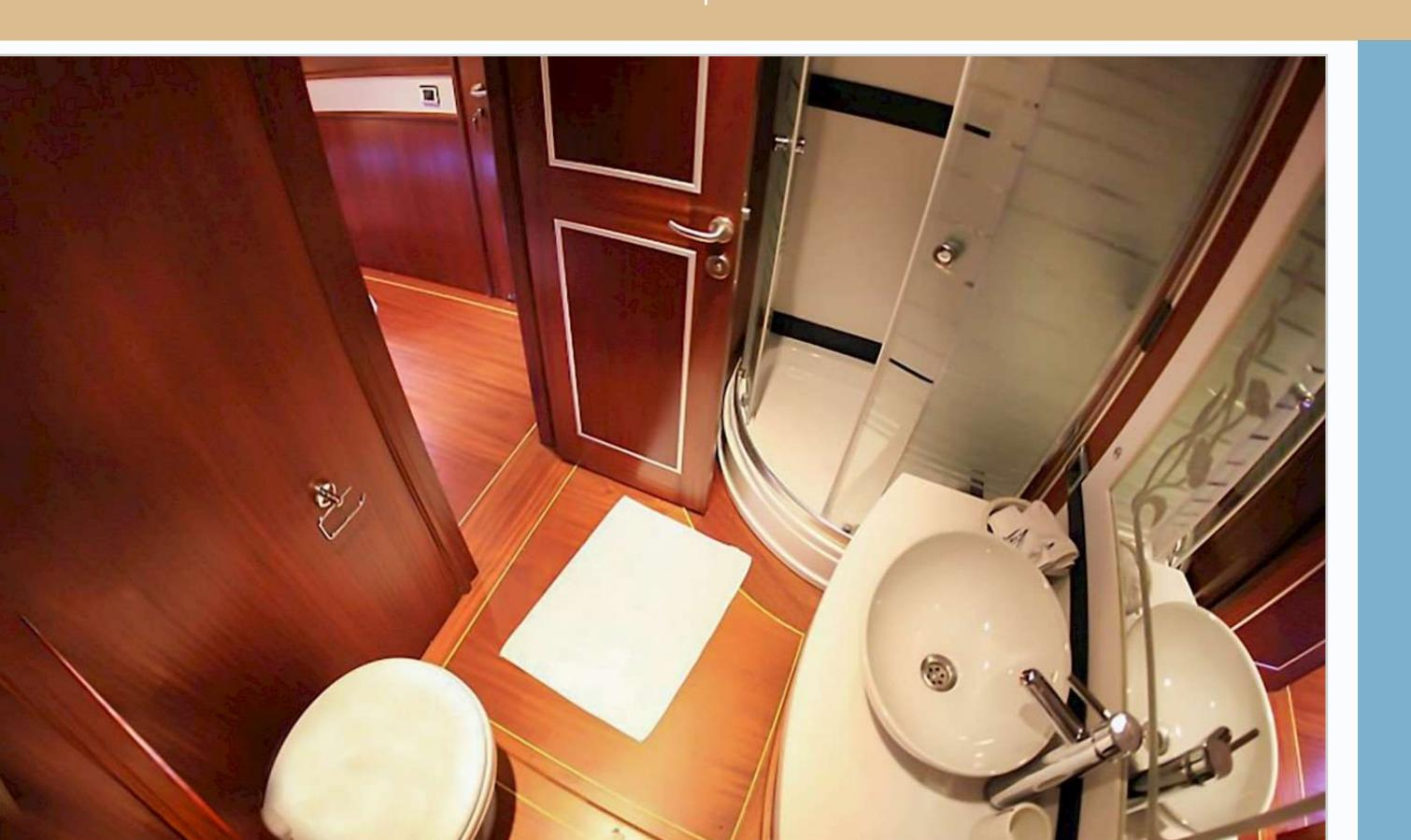
Double Stateroom




Double Stateroom



Double Stateroom Ensuite



Twin Stateroom



Specifications

Type: Gulet Rig: Ketch Built: 2011

Number of crew: 5

Builder: Bodrum Shipyard

DIMENSIONS

Length: 34 meters Beam: 7.4 meters Draft: 2.8 meters **ACCOMMODATION Number of cabins:** 5

Number of guests: 10

Cabin configuration: 1 Master, 2 Dou-

ble, 2 Twin cabins

EQUIPMENT

Engine: 2 x 450 Hp IVECO

Cursor Electronic

Generator: 2 x 33 KW

Mitsubishi

Air Conditioning: Full Cruising Speed: 11 Knots Maximum Speed: 13 Knots Fuel Consumption: 110 Lt/

hr

TENDER & TOYS

5.2 m Dinghy with 90 hp Outboard

2 x Paddle-board

Water-ski Wakeboard

Banana (3 pax) Jet-Ski (optional)

2 x Ringo 2 x Canoe

Snorkeling Equipment

ENTERTAINMENT

42" LCD TV in Saloon

26" LCD TV in Guest Cabins 26" LCD TV in Master Cabin

DVD Philips DVP5980/12 DVD DivX

Hi-Fi system